

PS-121000 12 Volt 100.0 AH

Rechargeable Sealed Lead Acid Battery



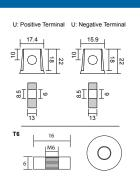
We've Got The Power.™



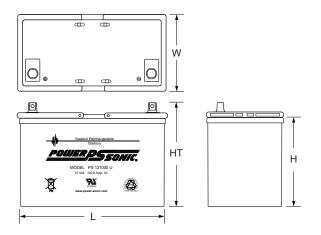


Terminals: in (mm)

- U: Universal terminals: Heavy-duty posts with 'nut & bolt' fasteners
- T6: Threaded insert w. 6 mm stud fastener



Physical Dimensions: in (mm)



L: 12.00 (305) W: 6.60 (168) H: 8.15 (207) HT: 8.98 (228)

Tolerances are +/-0.04 in. (+/-1mm) and +/-0.08 in. (+/-2mm) for height dimensions. All data subject to change without notice.

Features

- Absorbent Glass Mat (AGM) technology for superior performance
- Valve regulated, spill proof construction allows safe operation in any position
- Power/volume ratio yielding unrivaled energy density
- Rugged impact resistant ABS case and cover (UL94-HB)
- Integrated ABS carrying handles for ease of movement
- Approved for transport by air. D.O.T., I.A.T.A., F.A.A. and C.A.B. certified
- U.L. recognized under file number MH 20845

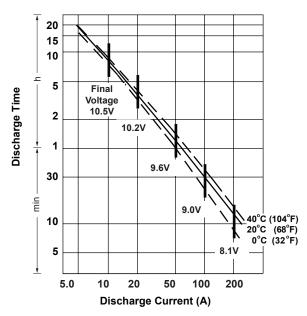
Performance Specifications

Nominal Voltage	12 volts (6 cells)						
Nominal Capacity							
20-hr. (5A to 10.50 volts)	100.0 AH						
10-hr. (9.2A to 10.50 volts)	92.0 AH						
5-hr. (15.8A to 10.20 volts)	79.0 AH						
1-hr. (55.2A to 9.00 volts)	55.2 AH						
15-min. (175A to 9.00 volts)	43.8 AH						
Approximate Weight							
Energy Density (20-hr. rate) 1.86 W-h/in3 (113.45 W-h/l)							
Specific Energy (20-hr. rate) 17.65 W-h/lb (38.91 W-h/kg)							
Internal Resistance (approx.) 5 milliohms							
Max Discharge Current (7 Min.) 300.0 ampere							
Max Short-Duration Discharge Current (10 Sec.) 750.0 ampere							
Shelf Life (% of nominal capacity at 68°F (20°C)							
1 Month	97%						
3 Months	91%						
6 Months	83%						
Operating Temperature Range							
Charge4°F (-20°C)	to 122°F (50°C)						
Discharge40°F (-40°C) to 140°F (60°C)							
Case	ABS Plastic						
Power-Sonic Chargers	PSC-1210000A-C						



Constant Power Discharge Ratings									
MODEL	FINAL VOLTAGE	WATTS PER CELL @ 25° C							
		5 MIN	10 MIN	15 MIN	20 MIN	30 MIN	45 MIN	60 MIN	
PS-121000	1.75	550	395	312	267	207	152	128	
	1.70	586	413	324	277	212	155	129	
	1.67	605	421	330	283	215	158	130	

Discharge Time vs. Discharge Current



Charging

Cycle Applications: Limit initial current to 20A. Charge until battery voltage (under charge) reaches 14.4 to 14.7 volts at 68°F (20°C). Hold at 14.4 to 14.7 volts until current drops to under 1A. Battery is fully charged under these conditions, and charger should be disconnected or switched to "float" voltage.

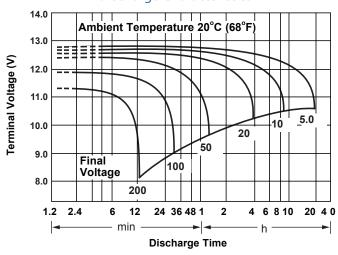
"Float" or "Stand-By" Service: Hold battery across constant voltage source of 13.5 to 13.8 volts continuously. When held at this voltage, the battery will seek its own current level and maintain itself in a fully charged condition.

Note: Due to the self-discharge characteristics of this type of battery, it is imperative that they be charged within 6 months of storage, otherwise permanent loss of capacity might occur as a result of sulfation.

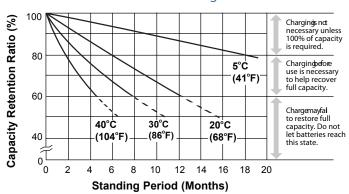
Chargers

Power-Sonic offers a wide range of chargers suitable for batteries up to 100AH. Please refer to the Charger Selection Guide in our specification sheets for "C-Series Switch Mode Chargers" and "Transformer Type A and F Series". Please contact our Technical department for advice if you have difficulty in locating suitable models.

Discharge Characteristics



Shelf Life & Storage



Further Information

Please refer to our website www.power-sonic.com for a complete range of useful downloads, such as product catalogs, material safety data sheets (MSDS), ISO certification, etc..

Contact Information

Distributed by:

MICROBATTERY.COM ,7350 NW 35th Terrace, Miami, Florida 33122 Customer Service: 1-866-999-2355 | Phone: 1-305-371-9200 | Fax: 1-305-371-9400 www.microbattery.com